



# UBAM - EM RESPONSIBLE CORPORATE BOND

Class IHC EUR (capitalisation share)

# Factsheet | March 2024 For qualified investors only

### **FUND CHARACTERISTICS**

Legal form	UBAM is a Luxembourg SICAV (UCITS, Part I of the Luxembourg law of 17/12/2010)			
Fund domicile	LUXEMBOURG			
SFDR Classification	Art. 8			
Currency	EUR			
NAV	96.71			
Volatility	6.40%			
Tracking error	1.71%			
Duration	4.59			
YTW *	7.05 %			
Fund's AUM	USD 74.33 mio			
Track record since	11 May 2018			
Minimum investment	-			
Subscription	Daily			
Redemption	Daily			
Management fee	0.58 %			
Number of holdings	85			
ISIN	LU1668159590			
Telekurs	37819402			
Bloomberg ticker	UBSHIHC LX			
Index **	JPM ESG CEMBI Broad Diversified - RI - H - EUR - Composite			

### The benchmark is for information purposes only. The investment objective does not aim at replicating the benchmark.

(\*)Yield-to-worst in the base currency. Weighted average methodology

(\*\*)Index used until 29 February 2024: JPM CEMBI Diversified - RI - USD - Composite

# SPECIFIC RISKS

Counterparty risk, credit risk, currency risk, Emerging countries risk, ESG and Sustainability risk, liquidity risk Further information on the fund's potential risks can be found in the prospectus or in the Key Investor Information Documents or Key Information Documents available on www.ubp.com. Any capital invested may be at risk and investors may not get back some or all of their original capital

	Fund	Index
ESG Quality Score	5.95	5.33
Environmental	5.47	5.01
Social	5.35	5.16
Governance	4.57	4.42
Weighted Average Carbon Intensity*	304.72	575.50
Causeau @0004 MCCL ECO December 114	Dans.	بيط لمممييل

Source: @2024 MSCI ESG Research LLC - Reproduced by

permission. SM Sales) - corporate issuers
"(tons C02e/\$M GDP Nominal) - sovereign issuers. The index used is the JPM CEMBI Diversified - RI - USD - Composite



### ABOUT THE FUND

The Fund seeks to grow your capital and generate income primarily by investing in bonds whose issuer is a company domiciled in emerging countries, has an underlying instrument directly or indirectly linked to emerging countries or is a company whose risks are directly or indirectly linked to emerging countries.

On an ancillary basis, the Fund may be invested inter alia in bonds issued or guaranteed by sovereign issuers from emerging

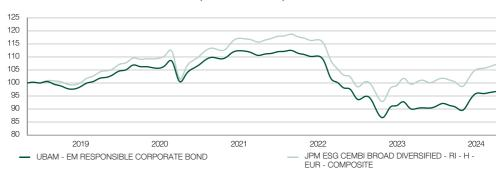
It is an actively managed, well diversified portfolio made up of relatively high-quality bonds with a minimum BB ESG rating without Red controversy flag (MSCI ESG Research). ESG rating relates to companies meeting environmental, social and

The Fund will mainly invest in the currencies of OECD countries. The foreign exchange risk against US Dollars will be largely hedged.

The Fund may invest up to:

- 100% of its net assets in Emerging markets,
- 20% of its net assets in Contingent Convertible capital bonds (CoCos).

### PERFORMANCE EVOLUTION EUR (NET OF FEES)



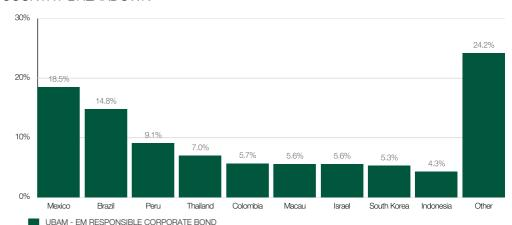
Performance over 10 years or since inception. Source of data: UBP. Exchange rate fluctuations can have a positive or a negative impact on performance. Past performance is not a reliable indicator of future results. The value of investments can fall as well as rise.

### PERFORMANCE HISTORY EUR (NET OF FEES)

	March 2024	YTD	2023	2022	2021	2020	2019
UBAM - EM RESPONSIBLE CORPORATE BOND	0.46 %	0.79 %	5.07 %	-17.25 %	-1.81 %	6.33 %	7.28 %
JPM ESG CEMBI BROAD DIVERSIFIED - RI - H -	0.88 %	1.89 %	6.11 %	-15.07 %	-0.42 %	6.92 %	9.48 %
	3 months	6 months	1 year	3 years	5 years	10 Years	Since inception
UBAM - EM RESPONSIBLE CORPORATE BOND	0.79 %	6.71 %	7.25 %	-12.56 %	-5.02 %		-3.29 %
JPM ESG CEMBI BROAD DIVERSIFIED - RI - H -	1.89 %	6.99 %	6.77 %	-7.43 %	2.77 %		7.11 %

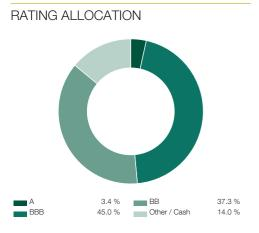
Since launch. Source of data: UBP. Exchange rate fluctuations can have a positive or a negative impact on performance. Past performance is not a reliable indicator of future results. The value of investments can fall as well as rise. Past performance figures are stated in the currency of the share class and calculated with dividends reinvested; they are free of ongoing charges. The calculation does not take into account sales commissions and other fees, taxes and applicable costs to be paid by the investor. For example, with an investment of EUR 100, the actual investment would amount to EUR 99 in the case of an entrance fee of 1%. At investor level, additional costs may also be incurred (e. g. front-end load or custody fee charged by the financial intermediary).

### COUNTRY BREAKDOWN



Source of data: UBF

### **UBAM - EM RESPONSIBLE CORPORATE BOND**



PORTFOLIO COMPOSITION MONTHLY EVOLUTION

March November February January December 21.54 % 21.19 % 21.61 % 23.99 % 24.58 % Weight of the top ten holdings Number of holdings 85 82 80 68 66 Source of data: UBP

Coupon

6.6%

5.7%

7.1%

3.7%

8.9%

4.5%

5.6%

5.8%

5.0%

3.3%

Maturity

31.12.2079

31.12.2079

18.07.2033

25 09 2034

05 12 2030

20.01.2029

28.04.2027

03.04.2029

18.07.2029

02.10.2031

Fund weight

2.6% 2.3%

2.2%

2.1%

2.1%

2.1% 2.1%

2.1%

2.0%

2.0%

Source of data: UBF

Source of data: UBF

### **ADMINISTRATION**

### **Management Company**

UBP Asset Management (Europe) S.A., 287-289, route d'Arlon, L-1150 Luxembourg

### General distributor, Swiss representative and Swiss paying agent

Union Bancaire Privée, UBP SA, 96-98 rue du Rhône, CH-1211 Geneva 1

### Administrative agent, registrar and transfer agent

CACEIS Bank Luxembourg Branch, 5, allée Scheffer, L-2520 Luxembourg

### Custodian bank

BNP Paribas S.A. Luxembourg Branch 60 avenue J.F. Kennedy, L-1855 Luxembourg

Deloitte Audit S.à.r.l, 20 Boulevard de Kockelscheuer, L-1821 Luxemboura

### Legal form

UBAM is a Luxembourg SICAV (UCITS, Part I of the Luxembourg law of 17/12/2010)

### REGISTRATION AND DOCUMENTATION

### Countries where Distribution is Authorised

Depending on the country, certain share classes may or may not be registered for public distribution. The registered share classes are recorded in a Key Investor Information Document (KIID). Investors are invited to inform themselves about the registered share classes or to request copies of the relevant KIIDs from the fund's headquarters, the general distributor (Union Bancaire Privée, UBP SA, Geneva), or from the local representative for their country.

Registered Office UBP Asset Management (Europe) S.A., 287-289, route d'Arlon, L-1150 Luxembourg

Representatives

MAIN HOLDINGS

NETWORK 12LLTD

CSN RESOURCES SA

COCA-COLA ICECEK AS

KLABIN AUSTRIA GMBH

BANK LEUMI LE ISRAEL BM

BANCO MERCANTIL DEL NORTE SA NC10

BANGKOK BANK PUBLIC CO LTD (HONG K

ORAZUL ENERGY EGENOR S. EN C. POR

CIBANCO SA IBM/PLA ADMIN INDU S DE

KASIKORNBANK PCL (HONG KONG

Asset

Austria Erste Bank der Österreichischen Sparkassen AG, 21 Graben, A-1010 Wien

Caceis Belgium Fund Administration Service & Technology Network Belgium, Avenue du Port Belgium

86 C, b320, B-1000 Bruxelles

France Caceis Bank, 1-3, Place Valhubert, F-75206 Paris Cedex 13

Italy

State Street Bank S.p.A., con sede legale in Via Ferrante Aporti, 10, 20125 Milano Allfunds Bank S.A., via Santa Margherita 7, 20121 Milano BNP Paribas Securities Services, Succursale di Milano, con sede in Milano, Piazza Lina Bo

Bardi 3, 20124 Milano

Portugal BEST - Banco Electronico de Serviço Total S.A., Praça Marquês de Pompal, no. 3 - 3° 1250

Union Bancaire Privée, UBP SA, Singapore branch, Level 38, One Raffles Quay, North Tower, Singapore Singapore 048583

Spain

Allfunds Banks S.a., 57 Nuria, E-28034 Madrid UBP Gestion Institutional S.A., Avenida Diagonal 520 2°, 2a-B, E-08006 Barcelona

Sweden Skandinaviska Enskilda Banken AB (PUBL) ("SEB"), 106 40 Stockholm Union Bancaire Privée, UBP SA, 96-98 rue du Rhône, CH-1211 Genève 1 Switzerland United Kingdom Union Bancaire Privée, 26-37 Seymour Mews, London, W1H 6BN

OTHER COUNTRIES Countries where distribution is authorised: Chile. Finland. Netherlands

### **GLOSSARY**

### Benchmark

Index used as basis for measuring the performance of an investment fund. Also called reference index or comparison index.

# **Derivatives**

Derivatives are financial instruments whose prices depend on the price movements in a Derivatives are infancial instruments whose prices depend on the price movements in a reference variable, known as the underlying. Underlying assets may be shares, equity indices, government bonds, currencies, interest rates, commodities like wheat and gold, or also swaps. Derivative financial instruments may be unconditional forward transactions or they may be options. They are traded either on futures and options exchanges on standardised terms, or over-the-counter (OTC) on freely negotiated terms. Changes in the price of the underlying lead in certain situations to considerably higher price fluctuations in the derivative. Derivatives can be used to hedge against financial risks, to speculate on price changes (trading) or to take advantage of price differences between markets (arbitrace). markets (arbitrage).

Duration is the average time to payout. This key figure is used to measure the influence of interest rate movements on the price of a bond or bond fund. Duration is defined in years (e. g. 3-year duration means that the value of a bond would increase by 3% if interest rates fall by 1% and vice versa).

### High-vield bond

Bonds with high interest rates and high risk exposure. The issuers of such securities are often companies with a low credit rating.

# High-yield fund

A fund for high-yield bonds (i.e. bonds with low credit ratings).

### Investment grade

A rating provides information about the creditworthiness of a debtor. The higher the A rating provides information about the creditworthiness of a declor. The higher the rating, the less likely the debtor is to default. A distinction is made between high-quality (investment grade) and speculative bonds (high-yield or junk bonds). For investment-grade bonds, Standard & Poor's issues ratings from AAA to BBB, while Moody's ratings range from Aaa to Baa.

Credit default swap (CDS)
A credit default swap (CDS) is a kind of insurance against the risk of credit default.
Upon conclusion of a credit default swap agreement, the protection seller pledges himself to pay compensation to the protection buyer if a specified credit event occurs (eg default or late payment). In return, the protection seller receives a premium. The amount of the CDS premium depends primarily on the credit worthiness of the reference debtor, the definition of the credit event and the maturity of the contract.

### Volatility

Volatility is a statistical measure of the dispersion of returns for a given security or market index. In most cases the higher the volatility the riskier the security. Computed over the last 10 years or since inception.

# Tracking error

The tracking error measures how close security or portfolio returns are to benchmark returns over time. The TE can be viewed as an indicator of how actively a fund is managed and its corresponding risk level. Computed over the last 10 years or since inception.

THIS IS A MARKETING DOCUMENT. It reflects the opinion of Union Bancaire Privée, UBP SA or any entity of the UBP Group (hereinafter "UBP") as of the date of issue. It is not intended for distribution, publication, or use in any jurisdiction where such distribution, or use would be unlawful, nor is it directed at any person or entity at which it would be unlawful to direct such a document.

This document has been made on a best-effort basis, is furnished for information purposes only and does not constitute an offer or a recommendation to purchase or sell any security, unless otherwise provided for in the present disclaimer. The opinions herein do not take into account individual investors' circumstances, objectives, or needs. Each investor must make his own

### **UBAM - EM RESPONSIBLE CORPORATE BOND**

independent decisions regarding any securities or financial instruments mentioned herein. Before entering into any transaction, each investor is urged to consider the suitability of the transaction in relation to his particular circumstances and to independently review, with professional advisors as necessary, the specific risks incurred, in particular at financial, regulatory and tax levels. The information and analysis contained herein has been based on sources believed to be reliable. However, UBP does not guarantee its timeliness, accuracy, or completeness, nor does it accept any liability for any loss or damage resulting from its use. All information and opinions are subject to change without notice. **PAST PERFORMANCE IS NO GUARANTEE OF CURRENT OR FUTURE RETURNS.** This document has not been produced by UBP's financial analysts and is not to be considered as financial research. The investments mentioned herein to the valuation of investments.

The present document constitutes neither an offer nor a solicitation to subscribe for shares in the fund(s) or sub-fund(s) mentioned, in any jurisdiction where such an offer or solicitation would not be authorised, or to any person to whom it would be unlawful to make such an offer or solicitation. It does not replace the prospectus or any other legal documents that can be obtained free of charge from the registered office of the funds.

Any subscriptions not based on the fund's latest prospectus, KIID or annual or semi-annual reports shall not be acceptable. This document is confidential and intended only for the use of the

person to whom it was delivered. This document may not be reproduced (in whole or in part) or delivered to any other person without the prior written approval of UBP. The Swiss representative and paying agent is Union Bancaire Privée, UBP SA, 96-98, rue du Rhône, P.O. Box 1320, 1211 Geneva 1, Switzerland (UBP). The prospectus, articles of association, KIID and annual and semi-annual reports may be obtained free of charge from UBP as well as from UBP Asset Management (Europe) SA, 287-289 route d'Arlon, 1150 Luxembourg, Grand Duchy of Luxembourg.

In Switzerland, UBP is authorised and regulated by the Swiss Financial Market Supervisory Authority (FINMA); in the United Kingdom, it is authorised by the Prudential Regulation Authority (PRA) and regulated by the Financial Conduct Authority (FCA).